



### SHIPPING WEIGHT

Weight | 9.25 lbs.

Length | 11 in.

Width | 14.5 in.

Height | 12 in.

### FINISH CHART

PC | Polished Chrome

SC | Satin Chrome

PB | Polished Brass

SB | Satin Brass

AB | Antique Brass

**COP** | Polished Copper

ACOP | Antique Copper

ORB | Oil Rubbed Bronze

PN | Polished Nickel

SN | Satin Nickel

MB | Matte Black

AN | Antique Nickel

BN | Black Nickel

PG | Polished Gold

WHT | White

\* Replace -XX with the desired finish in the above finish chart.

# THERMATOUCH CONTROL

### TT10-XX\*

The ThermaTouch Control is a 10" LCD Touchscreen Control used to operate other ThermaSol modules such as Steam Room functions, Light, Sound and Tranquility Visualization, Stereo Audio output and Ethernet connection. The control is approx. 10-2/5" Wide X 7-1/10" High X 2-3/10" Deep. It requires a wall cutout 10-2/5" Wide X 7-1/10" High and must have a clear in wall depth of 3-1/2".

### FEATURES

- Choose and download from a menu of 20 of the most popular Apps; shows, news, weather, video content, music and more
- Fully waterproof, ThermaTouch Plus can be installed anywhere: a shower, bathing area, patio, etc.
- Built-in Bluetooth®
- Ethernet connection
- WiFi-enabled capabilities ensure that users automatically receive any updates to the software right to the controller, in-home after purchase.

### SPECIFICATIONS

### Construction | 6061 Aluminum

Controllability | Steam, Light & Sound, digital

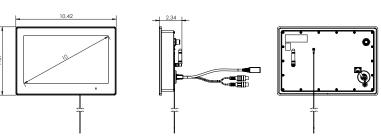
shower valve.

Audio Out | RCA connections

- Powered by Android<sup>™</sup>
- Stereo audio output
- Alexa compatible
- Date and Time display
- Set steam time and temperature
- Set and control preferences for two users
- Operates: steam, digital shower, light, sound and rain head.

### Power Supply | ThermaSol PDM (10-8147)

Display | 10" Wide LCD Touch Screen




### INSTALLATION NOTES

- Refer to ThermaSol installation Instructions Doc No. 81227 for complete instructions.
- Requires wall cut out opening of 9.75" Wide X 6.375" High X 3.125" Deep.
- Use Mud Ring for Tile installation and ThermaTouch Control placement (04-8567).
- Ensure 3-1/2" clearance behind the rear of the control for cable clearance.
- The control should be installed 60 inches from the floor and as far from the steam outlet as possible.









### SPECIFICATIONS – POWER DISTRIBUTION MODULE

Construction	ABS Plastic
Power Supply	UL Listed Class 2 & II, (03-7142)
Internal Operating Voltage	

### **Basic Functions:**

- Distributes DC Power and Digital signals to system modules:
- Serenity Light, Sound and Rainhead
- ThermaTouch or Signature Series Controls
- Solitude Wireless Module SWM-2 (signal only)
- Steam Generator (signal only)

### **Installation Notes:**

Overall size is approximately 5-3/4" long by 3-3/4" wide and 1-1/2" high. (Without connections) Allow space; 3" Min. for connections. Unit consists of a low voltage (24VDC) circuit board inside a box that can be placed up to 25 feet from the Light and Sound fixture or up to 50 feet from the Steam Generator. A separate universal voltage Power Adapter is provided (03-7142), it requires a standard 110V AC two prong wall outlet.

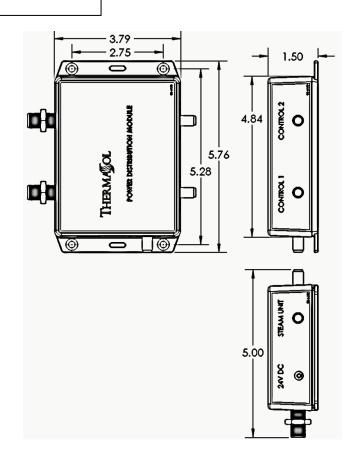
### **Product Specification:**

5-3/4"L x 3-3/4"W x 1-1/2"H Body. This PDM requires a Thermasol Steam Generator and/or Light and Sound System and separate power supply for proper operation.

For any further assistance please contact ThermaSol at 800.776.0711 or <u>sales@thermasol.com</u>

Shipping	Information:
----------	--------------

Weight4 lbs.
Length11 in.
Width14 in.
Height8 in.







### SHIPPING WEIGHT

Weight | 10.65 lbs.

Length | 12 in.

Width | 16 in.

Height | 3.5 in.

## **DIGITAL SHOWER VALVE** TDS-3000

With a minimalist look desired by top architects, ThermaSol's Digital Shower eliminates the need for exposed valves and trims. The integrated system reduces installation costs and allows the budget to be invested into building a state-of-the-art shower environment.

### **FEATURES**

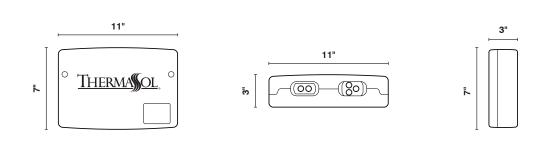
- Industry leading ceramic disc Flühs valves ensures reliability and safety
- Operates two industrial grade stepper motors . with 400 positions that take away the noise factor found with solenoid valve systems and provides precise temperature control
- . May be installed up to 30 ft. away from shower
- Three output valve Example: Rainhead, Hand Shower and Standard Showerhead
- Battery backup included •
- Output 9.25 GPM at 45 PSI
- IAPMO Approved •

### SPECIFICATIONS

Two Inputs | 1/2" FNPT

Three Outputs | 1/2" FNPT

Power Supply | Input 110VAC .5 AMP Output 15VDC, 3 AMPS Required



### INSTALLATION NOTES


- Refer to ThermaSol installation Instructions Doc No. 81216 for complete instructions.
- Digital Shower Valve must be accessible do not seal into walls. ٠











### SPECIFICATIONS – Light and Sound Rain System

Construction	Machined Brass
Controllability	ThermaTouch Series Controls
Function Lights	
Rainhead Water Supply 3/8" C	Compression, 40-80 PSI, 1.8GPM
Water Jets	120
CEC Approved	

### Lighting

### Audio

٠

•

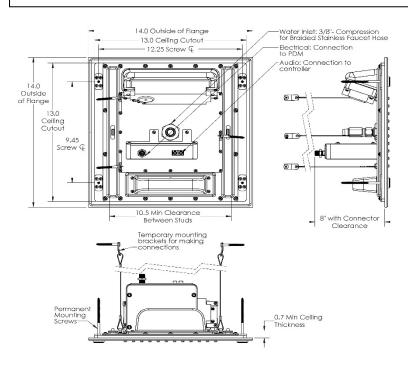
•

- 84 Full-color luminous LED (R,G,B,W)
- Color Changing "Mood Lighting"
- Preset Chromatherapy Chakras
- Custom user programmable "any color"
- Amplifier: 100Watt RMS, built in Digital Signal Processor
  - Built-in Bluetooth v4.2
- 1" x 5" Full range dual driver speaker
- 1-2" subwoofer module with tuned radiator

Installation Notes:	Finish Chart:	
Overall size is 14.0" SQ x 14.0" tall and requires approx. 13.0" x 13.0" cutout in the	Select desired finish and replace XX with code.	
shower ceiling. The unit is self-contained as one piece and extends into the ceiling space 8.0" plus plumbing connection clearance. Use a 3/8" compression fitting and a flexible potable waterline to connect to the Rainhead. Use only potable water and approved plumbing fittings for any shower connection. Refer to ThermaSol Installation Instructions for a full-sized template and detailed installation and operation instructions.	PC = Polished Chrome SC = Satin Chrome PB = Polished Brass SB = Satin Brass AB = Antique Brass COP = Polished Copper ACOP = Antique Copper	PN = Polished Nickel SN = Satin Nickel BN = Black Nickel MB = Matte Black AN = Antique Nickel PG = Polished Gold ORB = Oil Rubbed Bronze WHT = White

### **Product Specification:**

A self-contained, Light and Sound Rainhead module that creates high-intensity chromatherapy lights and sounds. Rainhead is rated at 1.8 GPM Max. at 80 PSI and requires a separate diverter port with shut off valve. Powered by: provided PDM power supply.



For any further assistance
please contact ThermaSol
at 800.776.0711 or
sales@thermasol.com
Visit <u>www.thermasol.com</u> for a complete product

definition

Shipping Information:	
Weight	22 lbs.
Length	22 in.
Width	22 in.
Height	11 in.







### SPECIFICATIONS – SteamVection Steam Head

Construction	Brass
Aromatherapy	Integral Reservoir

### Installation Notes:

The steam head should be installed 24 inches from the floor, and 6 inches from any corner, inside the shower only, and as far away from the controller and shower fixtures as possible.

The steam head housing requires a 1-1/8" hole in the shower wall, and must be flush with the finished wall and sealed to the wall to not allow vapor or water behind it. Use  $\frac{1}{2}$ " copper fittings to attach the housing to the steam outlet. See the full steam head housing instructions within your generator installation guide.

### **Product Specification:**

The steam head shall be approximately 1.75" x 1.75" in the square version, and a 1.75" Dia. For the round version. The steam head is made from brass alloy and includes an aromatherapy well.

### **Shipping Information:**

Weight	1 lbs.
Length	9.5 in.
Width	3.5 in.
Height	2.5 in.

For any further assistance please contact ThermaSol at 800.776.0711 or <u>sales@thermasol.com</u>

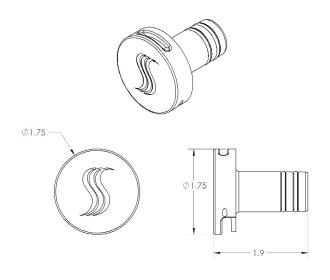
#### Finish Chart:

Select desired finish and replace XX with code. No-Touch Aromatherapy steam head and control finishes.

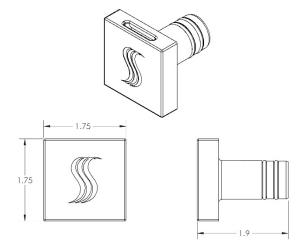
- PC = Polished Chrome SC = Satin Chrome PB = Polished Brass
- SB = Satin Brass AB = Antique Brass
- COP = Polished Copper ACOP = Antique Copper
- MB = Matte Black
- SN = Satin Nickel BN = Black Nickel
- AN = Antique Nickel

PN = Polished Nickel

- PG = Polished Gold
- ORB = Oil Rubbed Bronze
- WHT = White



Round Style



Square Style