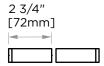


## MUNICH COLLECTION

DOUBLE SHOWER
DOOR HANDLE 24"
2887824



PRODUCT NAME: DOUBLE SHOWER

DOOR HANDLE 24"

**PRODUCT CODE:** 2887824

MATERIAL: All-brass construction

**KEY FEATURES:** Contemporary design.

Strong rectangular shapes,

balanced by slender linear lines.

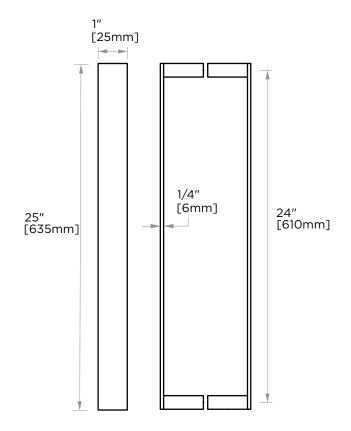
**STOCKED** Polished Chrome (99) **FINISHES:** Brushed Nickel (81)

**SPECIAL** 26 options available. Please see our website for

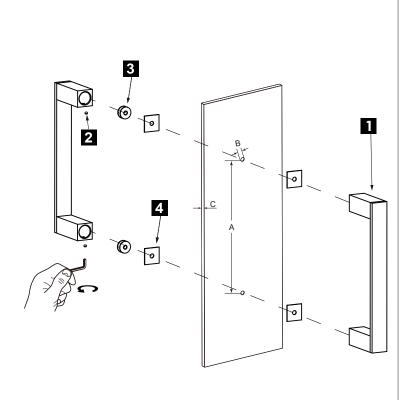
**AVAILABLE:** full list samples

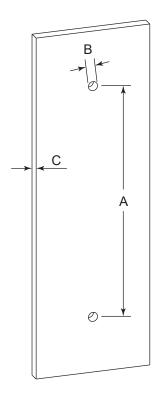
## **WARRANTY:**

Lifetime Limited (Residential Use) One Year (Commercial Use)









## HANDLES INFO

Components Included			
1	Handle	X1	
2	Set Screw M6	X2	
3	Fixing Bracket X2		
4	Rubber Gasket	X4	

Mounting Kits Included			
	X1	Allen Key	

## **GLASS INFO**

	Glass Hole C-C Distance		
A	8"/203mm	8"Shower Door Handle	
	12"/305mm	12"Shower Door Handle	
	18"/457mm	18"Shower Door Handle	
	24"/610mm	24"Shower Door Handle	
	36"/914mm	36"Shower Door Handle	
В	1/2" (12mm)	Glass Hole Diameter	
С	6-12mm	Glass Thickness	

\* Can be used with extension kit for thicker doors

NOTE: Dimensions and specifications are subject to change without notice.