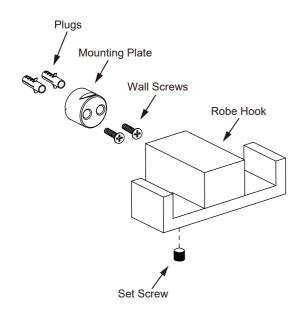
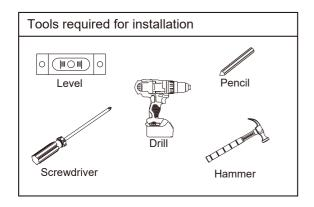
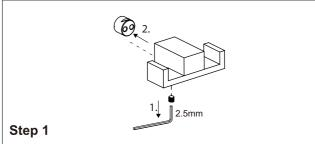
MUNICH COLLECTION

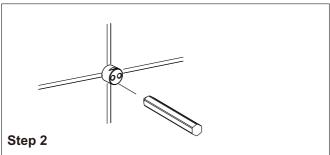
DOUBLE ROBE HOOK 288132



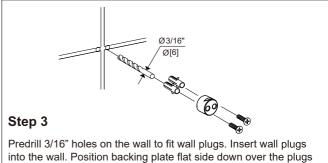




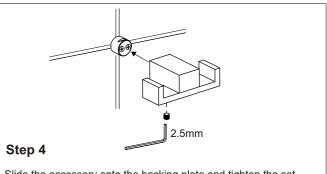
Loosen the set screw on the accessory and remove the backing plate. Position the accessory against the wall and mark outline with pencil.



Position the backing plate flat side down on the wall and mark holes with pencil.



and install screws.



Slide the accessory onto the backing plate and tighten the set screw using Allen key provided.