## ITEM: 916-1S

## ENNOVATIONS LIGHTING CREATIVITY MEETS EVOLUTIONARY DESIGN®

<u>DESIGN COPYRIGHT - 07/18/2022</u> ALL RIGHTS RESERVED AND MAY NOT BE DUPLICATED WITHOUT OUR WRITTEN PERMISSION

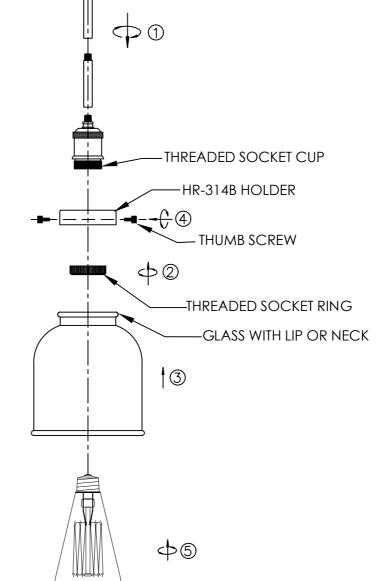
## FRANKLIN ASSEMBLY

ATTACH THE HR-314B HOLDER TO THREADED SOCKET CUP USING THREADED SOCKET RING,

SLIDE SHADE INTO THE HR-314B HOLDER, TIGHTEN THE (3) THUMB SCREWS EVENLY TO HOLD GLASS IN PLACE

DO NOT OVER TIGHTEN THUMB SCREWS TO AVOID BREAKING THE GLASS

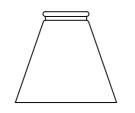
SHADE STYLE AND BULB OPTIONAL.

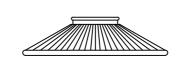


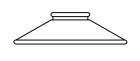
OR NECK THE HR-314B HOLDER IS NEEDED TO ATTACH THE GLASS

## OPTIONAL SHADE STYLES WITH LIP OR NECK









IF THE GLASS YOU SELECTED HAS A LIP