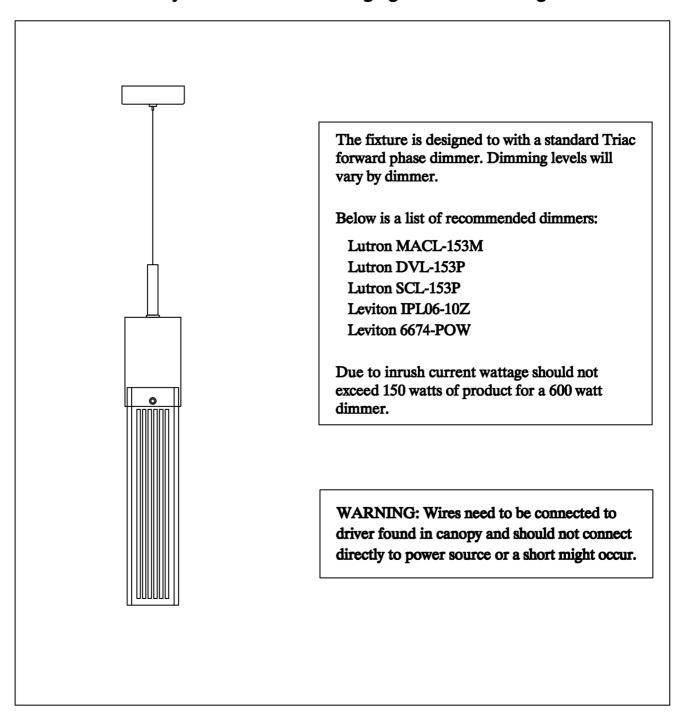


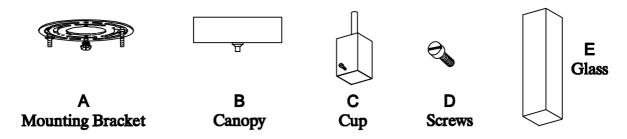
Contemporary Lighting

PRODUCT NAME: Fizz Single Light Pendant

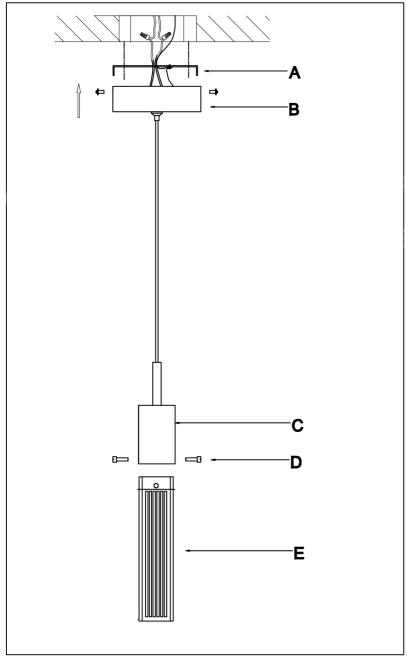
ITEM NUMBER: E22761-89

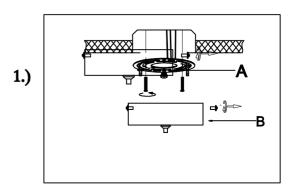
Please consult your electrician for hanging fixture and wiring





Locate all hardware & components before discarding packaging

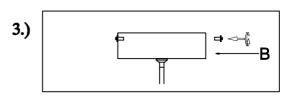




Step 1: Remove mounting bracket (A) from canopy (B) and install to electrical box.



Step 2: Wire fixture to wires in outlet box. Copper wire is for Ground.

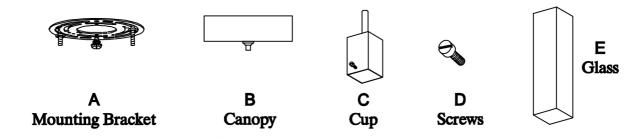


Step 3: Adjust wire length to desired mounting height, and tighten strain relief screws to secure. Install canopy


Cleaning & Care:

Clean with soft cloth and a mild detergent.

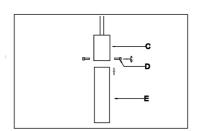
Do not use abrasive cleaner.



Locate all hardware & componentes before discarding packaging



If wires are cut in the process of adjusting the height, please note the pendants consist of an Step 4. outer mesh (ground) and inner (live) wire that must be seperated before rejoinging to driver



Step 5. Insert glass (E) into cup (C) and secure using screws (D) provided