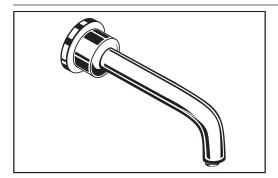


SENSOR-OPERATED PROXIMITY LAVATORY FAUCET **WALL-MOUNT, BASE MODEL**



PRODUCT FEATURES:

- Self-Adjusting Sensor: Sensor automatically sets the activation range on start-up by evaluating sink size and other factors. Will adjust range to adapt to changes in the bathroom environment.
- Sensor in Spout Tip: Clean, streamlined style. Hidden sensor reduces vandalism.
- · Hygienic, touch-free operation
- Adjustable Spout Reach: Easily adjustable from 6" 9" (from the wall to the outlet).
- Self-Cleaning Solenoid Reduces Maintenance: Integral wiper spring prevents clogging and run-on.
- Easy to Service Integrated Strainer: Patented in-line strainer protects the solenoid from debris. Strainer is enclosed in removable debris cup for easy service.
- Safety Timer: Helps prevent vandalism by turning off the faucet if the sensor is blocked for 55 seconds.
- Fail-Safe: Faucet automatically shuts off upon loss of power or dead battery. Prevents costly excess water usage and potential flooding.
- Lead-Free: Faucet contains ≤ 0.25% total lead content by weighted average.

GENERAL DESCRIPTION:

Wall-mount electronic faucet with proximity operation. Vandalresistant brass construction. Operates on DC (battery) or AC permanent power. Water pressure range from 20 - 120 psi. Single inlet. Includes flexible hose and exposed elbow for connection from the spout to the control box.











MODEL NUMBER:

Rough Valve

- R350 Required for installation of all Serin wall-mount faucets.
- TRIM KITS (Does not include power supply)
 - ☐ **T06B.305** 0.5 gpm/1.9 L/min pressure compensating, vandal-resistant multi-laminar spray.
 - □ **T06B.306** 0.35 gpm/1.3 L/min pressure compensating, vandal-resistant multi-laminar spray.
 - ☐ **T06B.302** 1.5 gpm/5.7 L/min pressure compensating, vandal-resistant laminar flow outlet.
- **POWER KITS (Must be purchased separately)**
 - □ PK00.CRP CR-P2 lithium battery and holder.
 - □ PK00.WRK PWRX™ 10-Year battery pack and
 - □ PK00.PAC Plug-In AC transformer and Single AC adapter.
 - □ PK00.HAC Hard-Wired AC power supply and 10' extension cable.
 - □ PK00.MAC Multi-AC adapter and 10" extension cable.

■ OPTIONAL Battery Back-Up

□ PK00.BBU Allows AC powered faucets to continuously operate during a power failure.

■ OPTIONAL Thermostatic Mixing Valve

□ 605XTMV1070 Thermostatic mixing valve, 20" long flexible inlet hoses with 3/8" compression fitting. ASSE 1070 certified down to 0.35 gpm/1.3 L/min.

POWER OPTIONS:

- Plug-In AC: UL 1310, Class 2 certified. 6' long power cord. 100 - 240 VAC, 50/60 HZ.
- Hard-Wired AC: UL 1310, Class 2 certified. 2-piece plate-mounted power supply (electrical box by others). 120 VAC, 60 HZ.
- Multi-AC: One AC transformer can power up to 15 faucets and/or flush valves in a daisy chain configuration. POWER SUPPLY NOT INCLUDED. month).

RECOMMENDED SPECIFICATION:

Electronic, sensor-operated proximity lavatory faucet shall feature vandal-resistant brass body with wall-mount design. Single inlet. Adjustable spout reach from 6" - 9". Shall also feature a low energy use electronically operated, self cleaning solenoid valve with an in-line strainer, and microprocessor controlled proximity sensors. Shall meet ANSI A112.18.1 and ANSI 117.1 codes. Model shall be American Sandard # R350 & T06B.3

3/19 © 2019 AS America Inc.



SERIN® SENSOR-OPERATED PROXIMITY LAVATORY FAUCET **WALL-MOUNT, BASE MODEL**

CODES AND STANDARDS

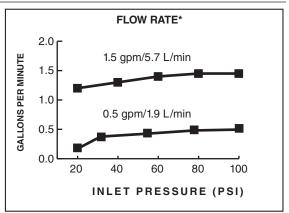
These products meet or exceed the following codes and standards:

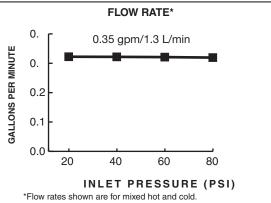
ANSI A117.1 ASME A112.18.1 CSA B 125 NSF 372

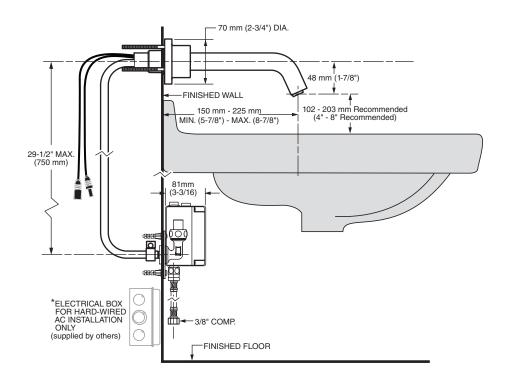


Meets the American Disabilities Act Guidelines and ANSI A117.1 Requirements for accessible and usable building facilities - check local codes

Finishes	
Polish Chrome	.002
Brushed Nickel	.295







PART OF LIXIL

3/19 © 2019 AS America Inc.